

Review and Analysis of Volcano VHTM Using INDEC's echoPlaque Software

echoPlaque is fully compatible with your Volcano Eagle Eye VHTM datasets. All of your IVUS grayscale and VH tissue classification quantification can now be done in one easy-to-use software package.

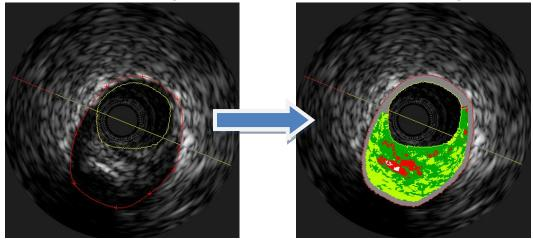
- Load Volcano VH pullback data with full color tissue classification
- Open only VH frames or perform simultaneous VH and grayscale analysis
- Create new or edit existing contours
- Use echoPlaque's semi-automated lumen detection or let the echoPlaque software automatically generate interpolated contours
- Quantification results displayed in echoPlaque or exported to reports
- Compatible with INDEC's Liberator storage software query, retrieve, and store VH data

| Superior | Superior

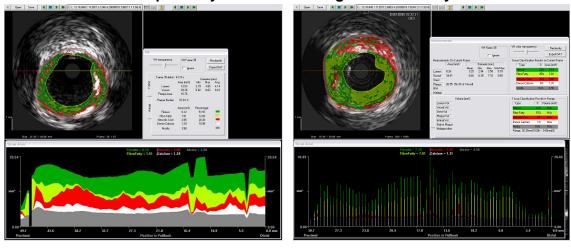
Display Volcano VH images, contours, and measurement results



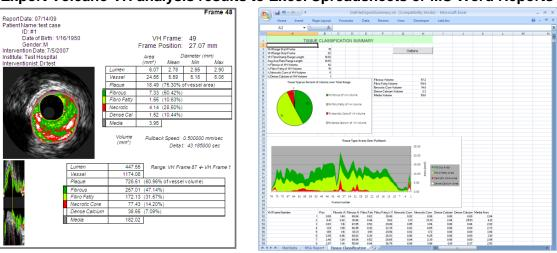
Adjust contours using echoPlaque's intuitive editing tools. Reclassify image after contour editing to see new tissue classification coloring



Multiple analysis modes allow greater flexibility



Export Volcano VH analysis results to Excel Spreadsheets or MS Word Reports



INDEC Systems, Inc. 4701 Patrick Henry Drive, Building 24, Suite 2401, Santa Clara, CA 95054 Tel: 1-408-986-1600 www.indecsystems.com